

## INTERIOR DOORS

Enhance your home from the inside out with Simpson Door Company's comprehensive collection of interior doors. These doors are designed to give a coordinated look to your vision.







### INTERIOR PANEL, BARN & BIFOLD

As life goes through your home, you need the right doors to be part of it.

Our interior panel and bifold doors are created with the same level of care and craftsmanship that goes into every other Simpson door. The inside of your home has to feel just right, and we'll help you create that special atmosphere.



VIEW ALL INTERIOR PANEL & BIFOLD DOORS

simpsondoor.com/interiorpanel

#### **SHAKER STYLE FLAT PANEL DOORS**



**720** FP Shown in cherry



**782** FP



**760** FP



**755** FP



**766** FP Shown in maple



**701** BIFOLD\*



702 BIFOLD\*
Shown in

### **DOOR PROFILE**

SHAKER FLAT PANEL DOORS



Matching 20-minute fire-rated doors are available for all designs to complete your house package. Visit simpsondoor.com/fire-rated for more information.











### **RAISED PANEL DOORS**



**82** RP Shown in knotty alder



**465** RP



**44** RP



**66** RP Shown in oak



**46** RP



**55** RP



**43** RP BIFOLD\*



**63** RP BIFOLD\*



**54** RP BIFOLD\*

### **DOOR PROFILE**

RAISED PANEL DOORS

RAIL STICKING 3/4" RAISED PANEL

\*AVAILABLE IN TWO AND FOUR DOOR LINIT

Matching 20-minute fire-rated doors are available for all designs to complete your house package. Visit simpsondoor.com/fire-rated for more information.





### **FLAT PANEL DOORS**







Shown in sapele mahogany



**30** FP



**55** FP

#### **FLAT PANEL DOORS**



**65** FP





CHALKBOARD



1182 FP CHALKBOARD



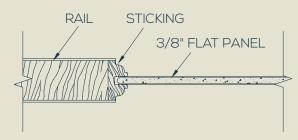
43 FP BIFOLD\*



33 FP BIFOLD\*

### **DOOR PROFILE**

FLAT PANEL DOORS



\*AVAILABLE IN TWO AND FOUR DOOR UNITS

Matching 20-minute fire-rated doors are available for all designs to complete your house package. Visit simpsondoor.com/fire-rated for more information.



### **BARN DOORS**



49801 Shown in cherry



49802 Shown in red oak



49803



49812



49812 Shown in knotty alder weathered with gray



DOOR

49815 Shown in knotty alder



49813 Shown in walnut



49965 Combines reclaimed fir and pine



49966 Combines reclaimed fir and pine



49822 49823



49824




# INTERIOR FRENCH DOORS

French doors add a certain flair to your home, and by letting in natural light they help create a warm feeling that's welcome in any type of room. Simpson French doors are available with a wide selection of glass options, any of which will elegantly complete the look you're striving for.



VIEW ALL INTERIOR FRENCH DOORS

simpsondoor.com/interiorfrench






1501 Shown in sapele mahogany with 1701 sidelight

## GLASS OPTIONS

Pick the tempered glass or resin panel (interior doors only) that is right for you. You may feel that an abundance of natural light is the way to go, or a better fit may be glass with greater privacy. Just keep in mind that we have an option that suits your style (number on glass refers to the privacy rating).



## **OPTIONS**

(for interior doors only)

The panels are made with translucent resins and encapsulated materials to create unique, showpiece doors. Choose from natural or textile materials to design the perfect look for your home.



BAMBOO RINGS



WISP SILVER



FOSSIL LEAF RANDOM



SWEPT SILVER

STARCROSSED

SHADOW



THATCH 50%



**TING TING** 



TIGER THATCH







1252 1712 sidelight



1253



1251 with optional sea spray glass. Privacy Rating 5.



1256



1309 Shown in walnut with 1709 sidelights













with optional thatch 50% resin panel. Privacy Rating 8.







with optional shaker sticking



Shown in white birch with optional shaker sticking





with optional shaker sticking

### **EXPLORE OUR ONLINE TOOLS AT** SIMPSONDOOR.COM/DESIGN-TOOLS




with shaker sticking

with shaker sticking



with shaker sticking and optional rain glass







**1597**Shown in knotty alder with molded glass.
Privacy Rating 7.



1501 MIRROR 1501 door with optional mirror (your choice of one side or two)



**1590** PANTRY Clear art on satin etch glass. Privacy Rating 7.



**1596**Clear art on satin etch glass. Privacy Rating 7.



**VENETIA®** 88424 door with black caming. Privacy Rating 5.



**1592** WHEAT Clear art on satin etch glass. Privacy Rating 7.



**1593** LAUNDRY Clear art on satin etch glass. Privacy Rating 7.



**1594** WINE CELLAR Clear art on satin etch glass. Privacy Rating 7.



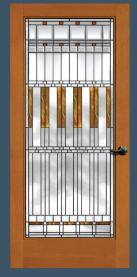
**1595** MEDIA Clear art on gray satin etch glass. Privacy Rating 8.



**TERRACE RIDGE®**88421 door with black caming. Privacy Rating 5.



WINDSOR 88405 door with brass caming. Privacy Rating 6.



**NEWPORT** 88422 door with black caming. Privacy Rating 4.



WATERTON
88463 door shown in
walnut with silver caming
Privacy Rating 5.




# **REDI-PRIME**® DOORS

Redi-Prime® interior French, panel and bifold doors afford you classic stile and rail construction in 47 standard designs. These doors are primed and ready to paint, and are a smart choice for homeowners wanting a painted look with the durable security of an all-wood door.



VIEW ALL **REDI-PRIME DOORS** 

simpsondoor.com/rediprime






8001



8411 with satin etch glass. Privacy rating 10.



**8733** SHAKER



**8735** SHAKER with white laminate glass. Privacy rating 10.



8010 Also available as a 12-lite in 8'0" (design 8012)



Also available as a 18-lite in 8'0" (design 8018)



8009



**8490** PANTRY Clear art on satin etch glass. Privacy Rating 7.



**8492** WHEAT Clear art on satin etch glass. Privacy Rating 7.



**8494** WINE CELLAR Clear art on satin etch glass. Privacy Rating 7.



8496 Clear art on satin etch glass. Privacy Rating 7.



89801 BARN DOOR with high reflective white factory-finish



89812 BARN DOOR with tricorn black factory-finish



89815 BARN DOOR with ellie gray factory-finish



















# MDF INTERIOR DOORS

Here's the inside story on these interior doors.


They are made from a highly refined MDF, which is a stable and abundant wood fiber material. This blend of modern materials and technology delivers architecturally-true, primed and ready-to-paint doors to fit any interior style. And with four distinct construction methods, there is a stylish solution for any budget.





### **INFINITY** INLAID MOULDING DOORS

Router-carved MDF doors with inlaid moulding. Choose from raised or flush inlaid moulding profiles. Raised panel appearance and up to 90-minute fire-ratings available.











### **BRAVO** STILE & RAIL DOORS

Traditional stile and rail construction with MDF components. Traditional construction creates architecturally-true designs. Doweled stile and rail joint creates a longer-lasting door. 20-minute fire-ratings available.











### **OVATION** LAYERED PANEL DOORS

MDF doors made with unique layered construction. Unlimited design flexibility for a great value. Matching bifold and louver doors available. Up to 90-minute fire-ratings available.









### **ENCORE®** ROUTER CARVED DOORS

Router-carved LDF doors with foam core construction. Terrific value and lighter than standard MDF doors. Matching bifold doors available. Up to 90-minute fire-ratings available.









